## THERMOSTAT HOUSING REMOVAL

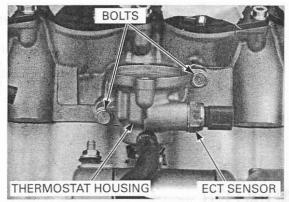
Disconnect the ECT sensor connector.

If necessary, remove the ECT sensor from the thermostat housing (page 20-14).

If necessary, disconnect the fast idle wax unit water hose and bypass hose from the thermostat housing.

Remove the bolts and thermostat housing from the cylinder head.


Remove the O-ring from the housing.



## THERMOSTAT HOUSING INSTALLATION

Install a new O-ring into the groove of the thermostat housing.

Install the thermostat housing onto the cylinder head.

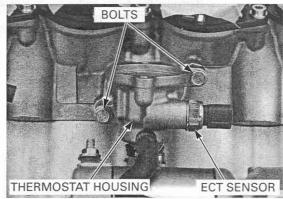


Install and tighten the thermostat housing mounting bolts securely.

Connect the fast idle wax unit water hose and bypass hose if it has been removed.

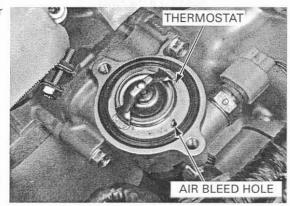
Install the ECT sensor if it has been removed (page 20-14).

Connect the ECT sensor connector.



## THERMOSTAT INSTALLATION

Install the thermostat into the housing with its air bleed hole facing rearward.



7-9