
ALTERNATOR COVER REMOVAL


Remove the under cowls/middle cowls (page 3-7). Disconnect the alternator 3P (White) connector.



The alternator cover (stator) is magnetically attracted to the flywheel, be careful during removal.


The alternator cover Remove the alternator cover SH bolts and alternator (stator) is magnetic cover.

 Engine oil will run out when the alternator cover is removed. Set a clean oil pan under the engine and add the recommended oil to the specified level after installation.



Remove the dowel pins.

Clean off any sealant from the right crankcase cover mating surfaces.



STATOR

REMOVAL

Remove the bolt and stator wire clamp. Remove the alternator wire grommet from the alternator cover.

Remove the socket bolts and stator.

